

Codix 542

# Frequency displays / tachometers

LED frequency displays

Measuring range 1/min or 1/sec HRA-measurement (AC+DC)



The Codix 542 is a voltage powered frequency display / tachometer, with 6-digit LED display for NPN, PNP input signals.

The display in 1/min or 1/sec is freely scalable for fast and slow count pulses - with fast HRA measurement system (High Rate Accuracy).















terminal





with gloves





Frequency display/ Frequency display Tachometer

#### **Powerful**

Supply voltage

- · Very bright LED display, 14 mm high.
- Fast count input input frequency max. 60 kHz.
- · Robust housing IP65 protected.
- · Very accurate precise frequency measurement principle (HRA - High Rate Accuracy System) Frequencies up to 38 Hz are calculated using time-interval (period duration) measurement. Frequencies > 38 Hz are calculated using a special time base (gate time) measurement. A very high accuracy of < 0.1 % is achieved, even with very short gate times. The resulting measurement is available after a max. of 50 ms.

#### **User-friendly and universal**

- Large keys can also be operated when wearing gloves.
- Simple uniform menu-driven programming and operation. Possible to enter the programming also during operation with a confirmation prompt.
- Programmable decimal point, can be set from 0.0 to 0.000 (this determines the resolution).
- As an alternative to the HTL inputs, devices with a 4 ... 30 V DC input level are available.
- Individually programmable scaling multiplication and division factor (0.0001 to 99.9999), to display corresponding engineering units, e.g. frequency in Hz and speed in RPM.
- Programmable delay until 0 is displayed.
- Display in 1/min or 1/sec.
- · AC or DC supply voltage with sensor supply voltage.
- · Optional output for zero-speed monitoring.

# Order code 6.542

- Output
- 1 = Optocoupler output
- 2 = No output
- Supply voltage
- $0 = 100 \dots 240 \text{ V AC}, \pm 10 \%$
- 3 = 10 ... 30 V DC
- Input switching level
- 0 = Standard level (HTL)
- A = 4 ... 30 V DC level

- Delivery specification
- Digital display
- Mounting clip
- Gasket
- Instruction manual, multilingual



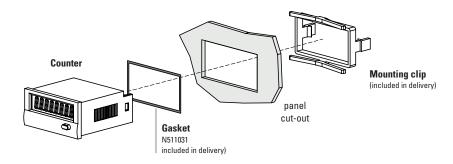
# Frequency displays / tachometers

LED frequency displays

Measuring range 1/min or 1/sec HRA-measurement (AC+DC)

Codix 542

# Accessories / Mounting examples



		Type / size	Description		Order no.	
Gasket counter			96 x 49 mm [3.78 x 1.93"]		N511031	
Mounting frame	123458	cut-out 92 x 45 mm [3.62 x 1.77"]	for snap-on mounting on 35 mm [1.38"] top-hat DIN rail	grey	G300005	
Screw terminal (Replacement part)			1 7, pitch 3.81 1 2, pitch 5.08	7 pin 2 pin	N100387 N100133	

incl. in delivery

### Technical data

General technical data	
Display	6 digit, red 7 segment LED display; 14 mm [0.55"] high
Data backup	EEPROM
Operating temperature	-20 °C +65 °C [-4 °F +149 °F] (non-condensing)
Storage temperature	-25 °C +70 °C [-13 °F +158 °F]
Relative humidity	< 85 % (non-condensing)
Altitude	up to 2000 m [6562']

Electrical characteristics			
Supply voltage		1030 VDC, with reverse polarity protection 100240 V AC, ±10 %	
<b>Current consumption</b>		max. 50 mA, 8 VA	
Device safety	designed to protection class application area	EN 61010 part 1 2 pollution level 2	

Mechanical characteristics	
Housing	front panel mount 96 x 48 mm [3.74 x 1.89"] acc. to DIN 43700; RAL 7021, dark grey
Protection	IP65 (front side)
Weight	approx. 150 g [5.29 oz]

Outputs	
Sensors supply voltage (AC version)	24 V DC ±15 %/100 mA
Output power optocoupler	max. 30 V DC, 10 mA

Inputs			
Polarity of inputs		programmable, NPN or PNP	
		for all inputs	
Input resistance		approx. 5 kΩ	
Counting frequency 1)		max. 60 kHz,	
		can be damped to 30 Hz	
Measurement principle / Accuracy		Gate and/or time interval	
		(period duration) measurement,	
		with high accuracy < 0.1 % (HRA)	
Input switching level standar	rd version (F	ITL)	
DC supply voltage	LOW	0 0.2 x U <sub>B</sub> [V DC]	
	HIGH	0.6 x U <sub>B</sub> 30 V DC	
AC supply voltage	LOW	0 4 V DC	
	HIGH	12 30 V DC	
Input switching level at 4 30 V DC			
	LOW	0 2 V DC	
	HIGH	4 30 V DC	

Approvals	
UL compliant in accordance with	File no. E128604
CE compliant in accordance with	
EMC Directive	2014/30/EU
RoHS Directive	2011/65/EU
Low Voltage Directive	2014/35/EU

<sup>1)</sup> Please refer to the manual



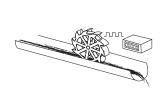
# Frequency displays / tachometers

### LED frequency displays

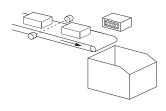
### **Measuring range 1/min or 1/sec HRA-measurement (AC+DC)**

#### Applications for speed and frequency displays

- Rotary speed applications, e.g. OEM equipment or retrofitting to drilling machines
- OEM equipment for flow rate measuring, e.g. current flow rate; production data such as volume/time
- Speed applications on motors, turbines, machines; feed-rate measurement
- · Recording of production rates
- · Frequency measurement







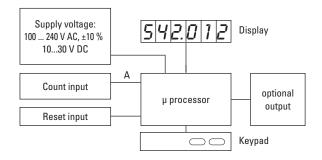
Codix 542

Mass flow rate

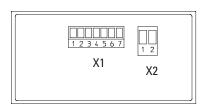
Drilling machine head, rotary speed

Production rate

#### **Block diagram**



#### **Terminal assignment**



### Connection X1

AC version	DC version	
Optocoupler-output	Collector	
Optocoupler-output	Emitter	
n.c.		
n.c.		
INP A		
GND out	n.c.	
+24 V out	n.c.	
	Optocoupler-output Optocoupler-output n.c. n.c. INP A GND out	

Connection X2

PIN	AC version	DC version		
1	100 240 V AC, ±10 %	OVDC (GND)		
2	100 240 V AC, ±10 %	1030 V DC		

3

#### **Dimensions**

